217

Membrane non-return valve

M system

Technical Data Sheet







Description

This valve is designed for installations that generate significant water hammer. It is very reliable and quiet (no mechanical moving parts, anti-incrustation closing system and seat). Ideal for booster pumps, sprinkler systems, motor or electric pump units and compressed air circuits. Alternating operation. On membrane check valves, the opening set by the elasticity and the thickness of the membrane is very progressive and can be obtained as a result of a few centimeters of W/C. Because of this, this check valve is particularly suitable for variable flow pumps and pulsatory operation

- Operates in any position
- Does not generate hammering, very silent
- Sealing ensured by membrane's self-closing.
- Closing system: flexible membrane (thick elastomer disc) held in its center on a metal seat composed of a grid (flow equivalent to the nominal section)



217Membrane non-return valve - M system

DN		PFA	PFA PS in bar			Cat.	Ref.	Weight	
"	mm	in bar	L1	L2	G1	G2	Cat.	nei.	Kg
1/2	15/21	16	16	16	16	16	4.3	149B2260	0,85
3/4	20/27	16	16	16	16	16	4.3	149B2261	0,85
1	26/34	16	16	16	16	16	4.3	149B2262	1,30
1 1/4	33/42	16	16	16	16	16	I	149B2263	1,60
1 1/2	40/49	16	16	16	16	16	I	149B2264	2,60
2	50/60	16	16	16	16	16	1	149B2265	4,00
2 1/2	66/76	16	16	16	15	16	1	149B2266	6,40
3	80/90	16	16	16	12	16	I	149B2267	12,00

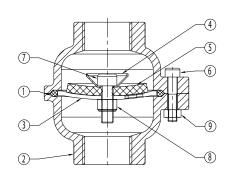
Important notice:

The indicated pressure for the different categories of fluids (L1/L2/G1/G2) is under no condition a guarantee of use. Therefore, it is essential to validate the use of products under given operating conditions. The operating instructions are available on our website www.socla.com or by requesting from our sales department."

Technical features					
Operating temperature	-10 °C at 60 °C				
Permissible operating pressure (PFA) in water	See table above				
Maximum permissible pressure (PS) other mediums	See table above				
Connection	Female / Female, BSP				
Mediums	Water, clear liquids				

Nomenclature and materials

N°	Description		Materials	
1	O-ring		EPDM	
2	Body	DN 1/2" to 3"	Cast iron/Epoxy GJL-250	
3	Seat	DN 1/2" to 3"	Stainless steel	
4	Cup	DN 1/2" to 2"1/2	Stainless steel 430	
4	Cup	DN 3"	Brass CW617N-DW	
5	Membrane		EPDM	
6	Screw		Stainless steel 304	
7	Screw		Stainless steel 304	
8	Nut		Stainless steel 304	
9	Nut		Galvanised steel	





Approvals

ACS



International construction Standards:

CE conformity directive 2014/68/UE Thread connection NFE 03-005 ISO228

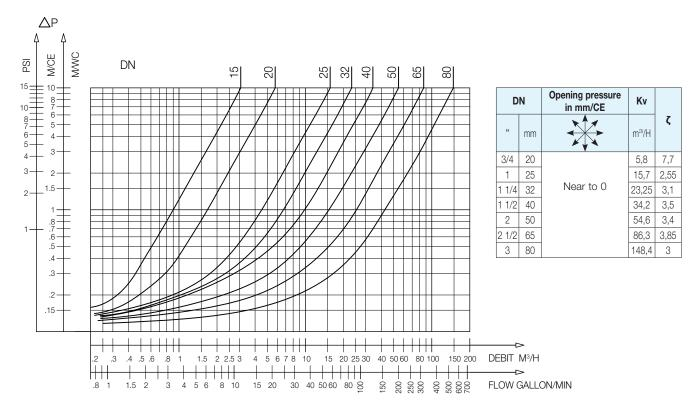
Application

Variable flow rate, drinking water network

Operation

Direction for use:

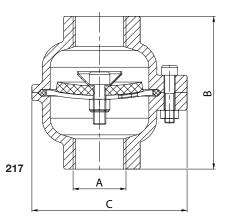
• Solid line: Valve completely open



217 - Headloss chart

Sizing

	4	В	С
,,	mm	mm	mm
1/2	15/21	86	88
3/4	20/27	86	88
1	26/34	96	97,5
1 1/4	33/42	100	107,5
1 1/2	40/49	132	123,5
2	50/60	172	139,5
2 1/2	66/76	196	170
3	80/90	234	214



The descriptions and photographs contained in this product specification sheet are supplied by way of information only and are not binding.

Socla reserves the right to carry out any technical and design improvements to its products without prior notice. Warranty: All sales and contracts for sale are expressly conditioned on the buyer's assent to Socla terms and conditions found on its website at www.socla.com. Socla hereby objects to any term, different from or additional to Socla terms, contained in any buyer communication in any form, unless agreed to in a writing signed by an officer of Socla.



Socla sas

© 2022 Socla

365 rue du Lieutenant Putier • 71530 Virey-Le-Grand • France
Tel. +33 03 85 97 42 00 • Fax +33 03 85 97 42 42
contact@wattswater.com • www.socla.com
ISO 9001 version 2015 / ISO 18001