

B System

Technical Data Sheet





socla.com



The non-return ball valve 208P consists of a self-cleaning ball lifted by the fluid and guided to a lateral seat, completely out of the way. This system provides a full-flow, even with loaded fluids, without any risk of blockage.

- Vertical and horizontal operation (position of the ball above the axis of the pipe)
- Minimum head loss

- Silent, robust
- Non incrustating materials
- Sealing ensured by elastomer coating on the ball



208 P

Non-return ball valve - B System

DN		PN	PFA	PS in bar				Cat.	Ref.	Weight
"	mm		in bar	L1	L2	G1	G2	oat.	non	Kg
1	25	6	6	6	6	6	6	4.3	149B5221	0,60
1 1/4	32	6	6	6	6	Х	6	4.3	149B5222	0,50
1 1/2	40	6	6	6	6	Х	6	4.3	149B3448	0,60
2	50	6	6	6	6	Х	6	4.3	149B5224	0,79
2 1/2	65	6	6	6	6	Х	6	4.3	149B5225	1,50
3	80	6	6	6	6	Х	6	4.3	149B3456	2,80

Important notice :

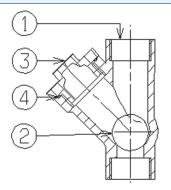
The indicated pressure for the different categories of fluids (L1/L2/G1/G2) is under no condition a guarantee of use. Therefore, it is essential to validate the use of products under given operating conditions. The operating instructions are available on our website www.socla.com or by requesting from our sales department.

Technical features Operating temperature

Operating temperature	-10°C to 60°C
Permissible operating pressure (PFA) in water	See table above
Maximum permissible pressure (PS) other mediums	See table above
Connection	Female / female, BSP
Mediums	Wasted water, viscous products

Nomenclature and materials

N°	Description		Materials	EURO	ANSI
1	Body		PVC		
2	Ball	DN 1"-1"1/4	Cast iron / NBR		
		Others DN	Aluminium / NBR		
3	Cover		PVC		
4	Seal		NBR (nitrile)		





Approvals



International construction Standards :

Directive 2014/68/UE Regulation 305/2011/UE Standard EN12050-4 Thread connection according to NF E 03-005 ISO228

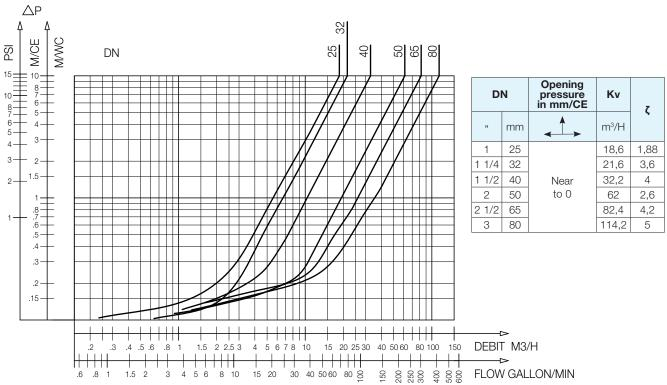
Application

Wasted water, viscous products.

Operation

Direction for use :

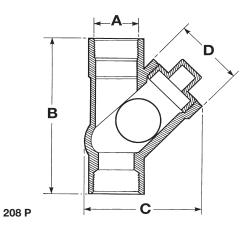
• Solid line: Valve completely open



208 P - Headloss chart

Sizing

	4	В	С	D	
"	mm	mm	mm	mm	
1	26/34	204	114	65,5	
1 1/4	33/42	143	114	65,5	
1 1/2	40/49	154	135	80	
2	50/60	179	160	88,5	
2 1/2	66/76	198	189	110	
3	80/90	276	225	133	



The descriptions and photographs contained in this product specification sheet are supplied by way of information only and are not binding.

Socla reserves the right to carry out any technical and design improvements to its products without prior notice. Warranty : All sales and contracts for sale are expressly conditioned on the buyer's assent to Socla terms and conditions found on its website at www.socla.com. Socla hereby objects to any term, different from or additional to Socla terms, contained in any buyer communication in any form, unless agreed to in a writing signed by an officer of Socla.



Socla sas 365 rue du Lieutenant Putier • 71530 Virey-Le-Grand • France Tel. +33 03 85 97 42 00 • Fax +33 03 85 97 42 42 contact@wattswater.com • www.socla.com ISO 9001 version 2015 / ISO 18001